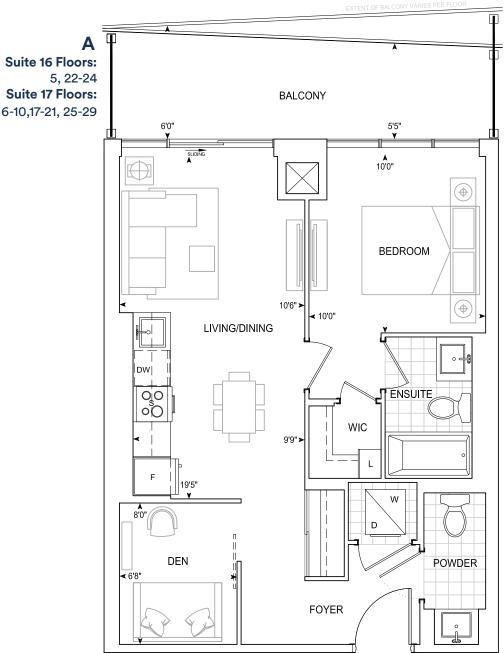
## B637 1BEDROOM + DEN

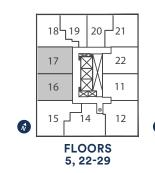
Exterior A 122 sq.ft. Interior 637 sq.ft. Total 759 sq.ft. Exterior B 141 sq.ft. Interior 637 sq.ft. Total 778 sq.ft.

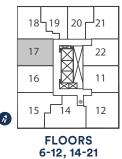


Suite 16 Floors: 25-29 Suite 17 Floors: 5, 11-12, 14-16, 22-24

9' CEILINGS FLOORS 6-10, 12, 14-21, 23-28

THOMPSON SERIES 10' CEILINGS FLOORS 11, 22, 29







Dimensions, specifications, layouts, location of materials and fixtures, tile floor patterns and architectural detailing (including window size and location and door size, location and swing) are approximate only and are subject to change or modifications, without notice. Actual usable floor space varies from stated floor area. Orientation of suite may be reverse and Purchaser agrees to accept same. Balconies, terraces and patios are exclusive use common elements shown for display purposes only and location and size are subject to change without notice. All illustrations are artist concept only. The provisions of Schedule "X" of this Agreement, including Section 6 and 38 apply to this Schedule. E. & O.E. April 2024